## Budget & Administrative Committee A G E N D A

Meeting Date: November 02, 2016

Meeting Time: 3:00 PM - 4:00 PM

Meeting Location: College of Sciences Building, Room 221

- 1. Call to Order
- 2. Roll Call
- 3. Approval of Minutes of October 05, 2016
- 4. Announcements and Recognition of Guests
- 5. Old Business
  - None.
- 6. New Business
  - Discussion on New Budget Model for the University (presented on Oct 05, 2016)
  - CDL Training for Faculty (Guest Speaker Thomas Cavanagh)
- 7. Adjournment

#### **UCF Faculty Senate**

#### **Budget and Administrative Procedures Committee**

MEETING MINUTES - October 5, 2016, Room CSB 221

ATTENDEES: Linan An, Pradeep Bhardwaj (chair), Tina Buck, Romain Gaume, Florencio Hernandez, Anthony Kong, Stephen M. Kuebler, Laszlo Marosi, Kimi Sugaya, Anna Valdez, Xin Yan.

REMOTE ATTENDEES: Melissa Dodd, Keri Watson, Nan Hua, Jacqueline LaManna

EX OFFICIO: Tracy Clark (Finance & Accounting)

**GUESTS:** Christina Tant (Finance and Accounting)

#### **AGENDA**

- 1. Call to order
- 2. Roll call
- 3. Approval of minutes of March 16, 2016
- 4. Announcement and Recognition of Guests
- 5. New College Budget Model presentation
- 6. Adjournment

#### **CALL TO ORDER**

Meeting called to order at 3:05 pm.

#### **TOPICS DISCUSSED**

#### Minutes of previous meeting

Before we heard a motion for approval of the minutes of March 16, 2016 minutes it was brought up that many members were new to the committee and hence were not present at that meeting. This was a common occurrence each year.

There was a motion to approve the minutes, as submitted by the previous committee, which was seconded and approved by majority vote.

#### **New College Budget Model**

Tracy Clark and Christina Trent presented the new, College Budget Model.

The Pegasus model that used a formula based on credit hours has been out of existence for close to seven years. About a year ago Provost set up a committee to develop a new budget model that could be applied to Colleges.

The 2016-17 operating budget approved by the Board Of Trustees is \$ 1,6038 M and if we take out financial aid we have close to \$ 1,100 M. The E&G budget for College of Medicine (COM) is \$ 41.7 M and that for the rest of UCF is \$ 602.7 M. It is not permitted to move funding between these two as these are state appropriations. There are three broad sources of E&G funds – State Performance funds, Emerging pre-eminence, and Tuition growth.

The committee, when designing the college budget model, started with a College's last year budget and then made a positive or negative adjustment to it based on the metrics. The budget model is frozen for a year so that the Deans can brainstorm about it with their respective colleges. For each College, the Budget Model committee calculated for last five years what the budget would have been for that college if the New Model was used. We were informed that there was not a very large difference that would adversely affect the success of any college.

The New Model is a function of Workload funding, Incentive funding, and Strategic funding. The workload funding is based on Student Credit Hours (SCH), \$95 per Undergraduate SCH (70% of instate tuition) and \$288 (100% of instate tuition) for Graduate SCH. This funding would be phased in over two years with 50% being given on July 1, 2016 and remaining 50% on July 1, 2017. There were questions about how this allocation would be done for interdisciplinary courses.

The Incentive or Performance funding will be allocated in three areas. First is Degree Efficiency = (Number of degrees awarded)/(# of majors with 60 credit hours or more). This would be allocated to top 5 colleges. The second is Endowed Faculty Support and is \$ 40,000 per \$ 1 M of new endowed funds. The third is Research Growth which is measured by increase in research awards (minimum \$ 350,000) and is allocated to top 5 based on share of Top 5's total growth. It was mentioned by the presenters that the metric for "quality" is still evolving. It should depend on student experience, faculty quality, student employment, and percentage of students making more than \$ 25,000 on graduation. The available data for the last metric is from 2012-13.

There were questions about the fairness of this allocation to a College that has historically not raised large sums of money and is not a part of NIH or NSF grants process. For example, Colleges that are not a part of STEM may not be raising a lot of money. As such they may never reach the minimum \$ 350,000 cut off. There were concerns raised that such a measure could lead to two sets of Colleges, one more research focused, and the other more teaching focused. It was suggested that a more equitable metric would be one that would use a weighted average of percentage growth in research awards and absolute growth in research awards.

A Mock Example was presented which helped in understanding the New College Budget Model. There were questions about what the weights were on each incentive funding metric. The committee was also informed that the purpose of the model is to allocate resources to enhance quality and to assist each Dean in achieving the College's strategic goals.

The presenters graciously agreed to answer, in subsequent meetings, any questions that the committee members may have about this new model.

ADJOURNED: 4:15 pm.

Submitted by Pradeep Bhardwaj (October 9, 2016)

## Center for Distributed Learning





INIVERSITY OF CENTRAL FLORIDA



## AY 2015-2016

- 39.58% of total university SCH
- 78.67% of all students took at least one online course (Web, Blended, Lecture-Capture)
  - 81.33% of all undergraduates (52,020)
  - 60.65% of all graduate students (6,075)



## AY 2015-2016

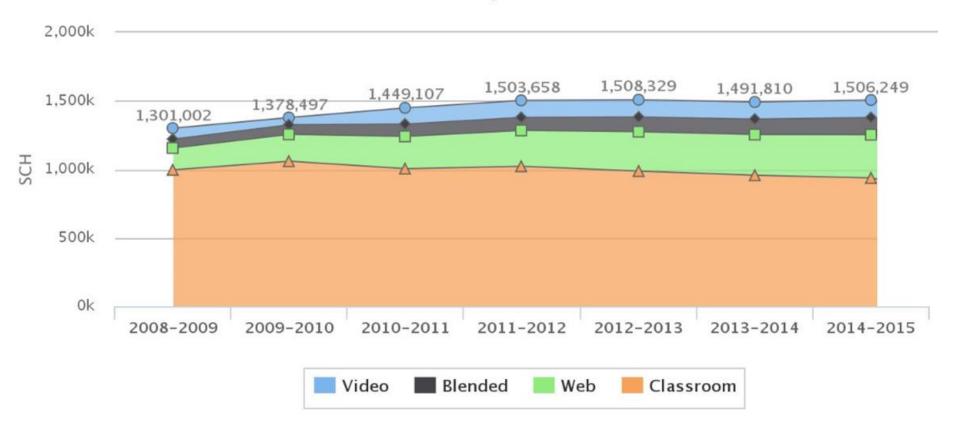
- Colleges over 50% online SCH
  - Nursing (65.2%)
  - Hospitality (62.7%)
  - Health & Public Aff. (58.3%)
  - Business (57%)
  - Undergrad Studies (53.6%)

- Colleges over 25% online SCH
  - Graduate Studies (48.2%)
  - Arts and Humanities (40%)
  - Sciences (32.7%)
  - Education (29.2%)



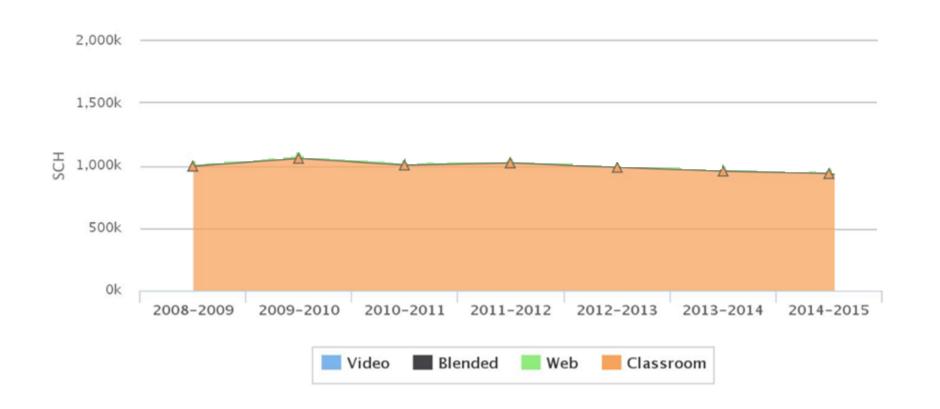
#### UCF Today: 64,000+ Students

#### Modality SCH Growth





# Without Online Learning: ~40,000 Students

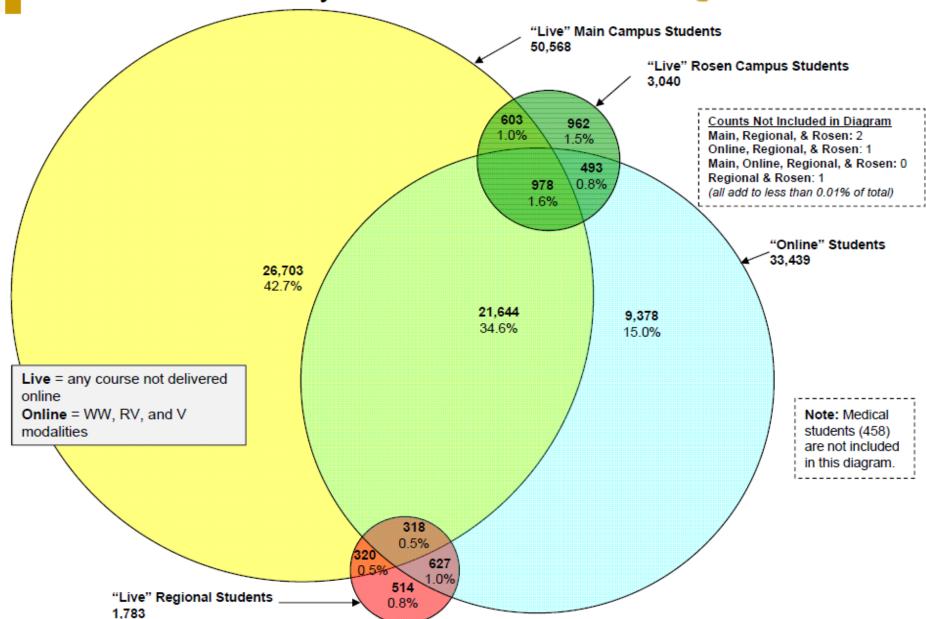






#### Fall 2015 Preliminary Student Headcount



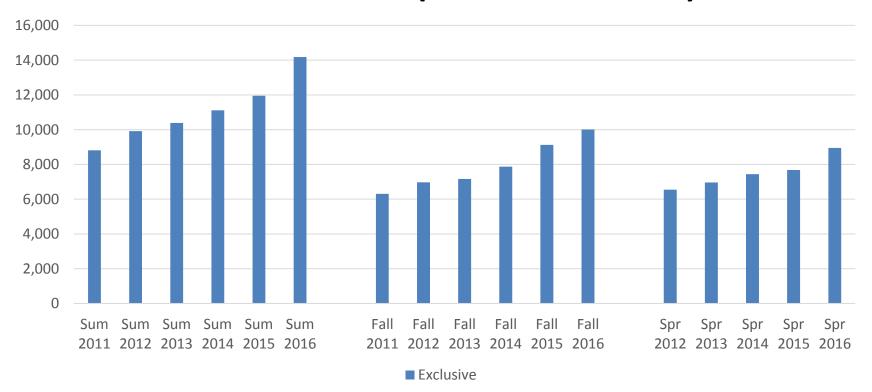


Total Student Headcount is 63,002 (including medical)

Note: Circle size is proportional but the overlapping regions are not and are for demonstration purposes only. Totals may differ slightly due to rounding.

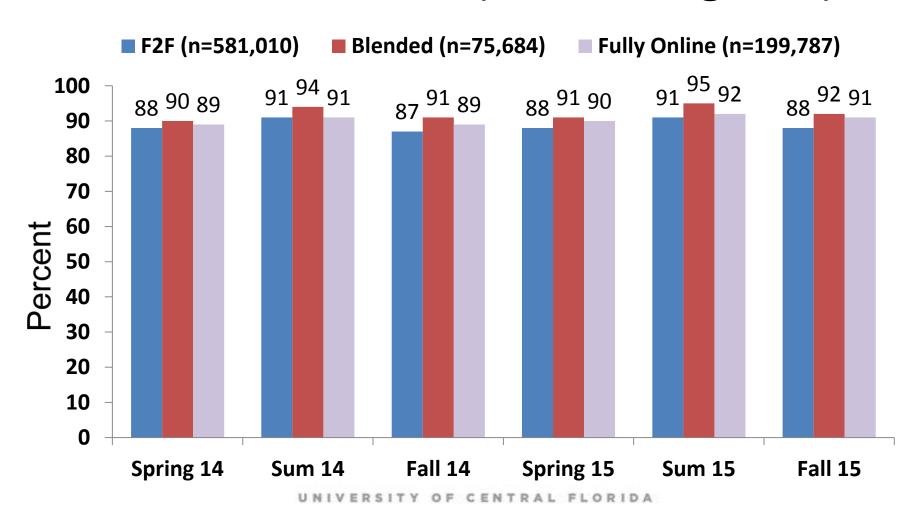


# Online Exclusive Headcount by Semester (2011-2016)



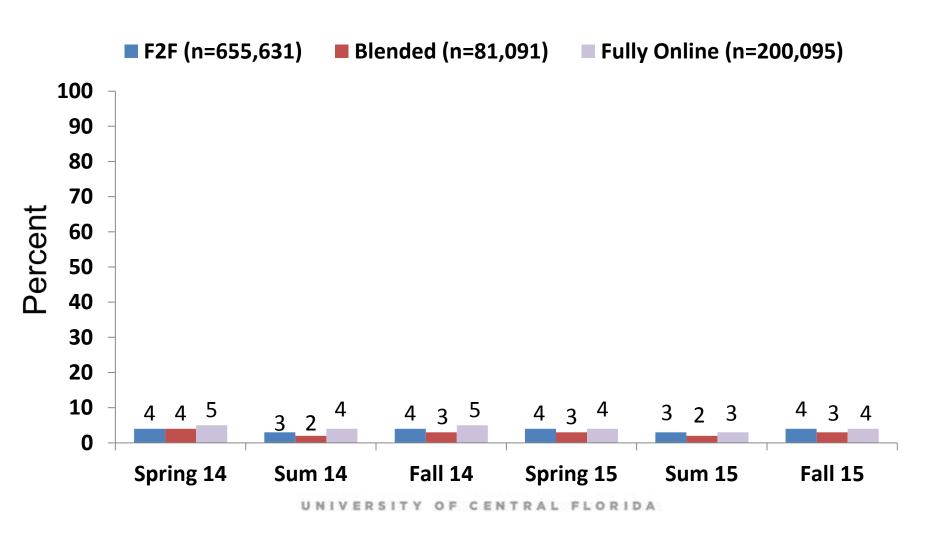


## Student success (A, B, or C grade)





### Student withdrawal





## Overall Student "Excellent" Ratings

N = 756,445

Blended Learning 56%

Fully Online 55%

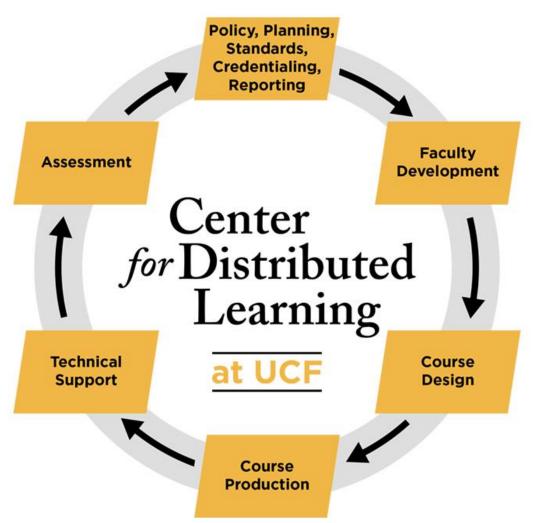
Face-to-Face 53%

Video (fully online) 47%

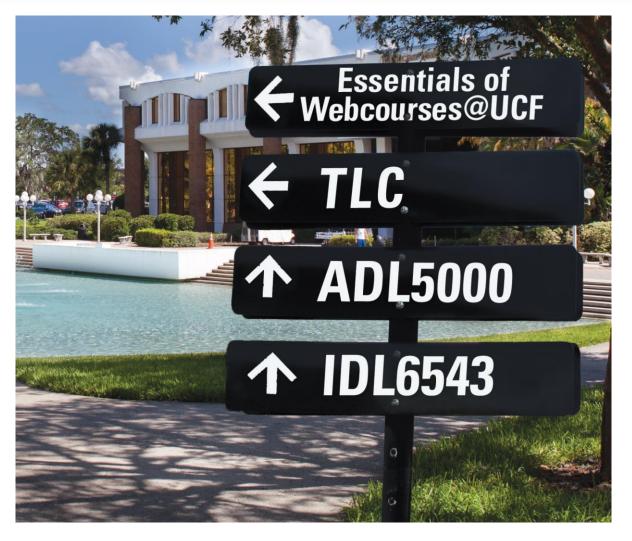
Video (blended) 45%

- Dziuban & Moskal, 2016









UNIVERSITY OF CENTRAL FLORIDA

## **IDL6543 Overview**

Week 0	Getting Started		on ic			
▶Week 1	Navigatin Online Er	g the vironment	1	f2f		
⊳Week 2	Conten Online	t in the Environment		on		
Week 3	Desig Cou	gning Interactive rse Activities	(	n id		
⊳Week 4		fective Online ssessments		on	)	
⊳Week 5		Enhancing Course with CDL Services		f	2f	
<b>Veek</b> €	6	Designing with Social Media in N	1ind	on	id	
Week	7	Managing You Online Course	{		0	D
▶ Week 8		Technical Su Scholarship	upport, & Peer Revie	" (	2f	id
Week 9		Productio Week	on			on
▶ Week 10		IDL Show	case			f2f



#### Course Design & Delivery -

**Dr. Linda Futch**Department Head

Instructional Design
Dr. Denise Twyford, Lead Faculty Dev
Dr. Bill Phillips, Lead Personnel Support
Dr. Tommi Barrett-Greenly, ID

Sue Bauer, ID Dr. Luke Bennett, ID Tina Calandrino, ID

Dr. Baiyun Chen, ID Dr. Aimee deNovelles II

Dr. Aimee deNoyelles, ID Dr. Wendy Howard, ID Dr. Rohan Jowallah, ID John Raible, ID

Ryan Seilhamer, ID Nancy Swenson, ID

Aida Santana, OPS Admin Support

Personalized Learning Team
Kathleen Bastedo, Lead ID
Munawar Bijani, Asst
Debbie Kirkley, ID
Corrinne Stull, ID

<u>LMS Admin</u> Kerlene King, Lead Susan Hicks, LMS Admin

Brent Shaw, LMS Admin

Jessica Tojo, Faculty Adjunct

<u>Webcourses@UCF Support</u> Elisabeth Greenwood, Lead Ginan Acosta, Tech Support Specialist Raj Singh, End User Computing Specialist

Student Tech Support
Carla Bertoli
Sean Castanon
Jared Decosta
Jaiden Evans
Corrine McCreery
Taylor Puentes
Nicole Stahl
Tuler Wallace

#### Center for Distributed Learning

Dr. Thomas Cavanagh Associate Vice President

**Dr. Kelvin Thompson** Director, Online Design & Dev Strat

Learning Systems & Technology

Dr. Francisca Yonekura Associate Department Head

Database Analyst/Programmer

Web Applications & Technology
Ian Turgeon, Lead
Zachary Berry, Senior Developer
Corey Peterson, Developer

Systems Integrations
Shea Silverman, Lead
Elizabeth Williams, Web App Dev Asst
Matthew Emond, Web App Dev Asst

Operations & Reporting Web Apps
Brandon Stull, Developer

<u>Course & Web Development</u> Jacob Bates, Techranger Lead Philip Carter, Techranger Lead Developer

Techrangers

Sam Belcastro
Daniel Brinkman
Ryan Eppers
William Funk
Adrian Goetz
Elise Heron
Andrew Hopper
Shauna Mason
Jesse McBride
Alex Nagel
David Perlaza
Emily Sachs
Devin Singh
Kylee Woodland

Alli Henderson Executive Admin Assistant

Courtney Borton Assoc Dir / Comm & Marketing

## Instructional Resources

Instructional Development
Dr. Beth Nettles, Lead
Karen Tinsley-Kim, iDev Specialist
Ed Lojko, iDev Specialist
Jon Pizzo, iDev Specialist
Jaclyn Compton, Program Assistant
Bren Bedford, Project Manager Assistant

CDL Graphics
Dr. Beth Nettles, Lead
Joe Fauvel, Web Designer
Marlenys Reid, Graphic Specialist
Betsy Walton, Sr Web Designer
Kyler Wilson, Web Designer

<u>Video@CDL</u> Aaron Hose, Lead George Lopez, Video Producer Tim Reid, Video Producer

#### CDL Operations

Anita Gabbard
Coordinator, CDL Operations

Marge Garay, Admin Assistant Joe Raditch, Coord, Pub & Info Serv Charlise Winn, Office Assistant, LIB

<u>P2 Room Scheduler</u> Betty Laster, Senior Secretary

Research Initiative for Teaching Effectiveness - RITE -

Dr. Chuck Dziuban

Dr. Patsy Moskal, Assoc Dir of Research Duncan Evans Alexis Fawcett

Strategy, Compliance & Infrastructure

- UCF Online Operations -

**Bob Reed** Associate Director

<u>Information Technology - LIB</u> Thomas Christensen, Interim IT Manager Michael Brown, Computer Specialist Alex deCurnou, IT Support

> Saada Machem Data Warehouse Analyst / IKM



## Online Learning at UCF

- 19 undergraduate degrees
- 27 graduate degrees
- 27 graduate certificates
- Various undergraduate certificates & minors

# UCFOnline



## **UCF** Online



Online Undergraduate Programs
(State colleges and select out-of-state partners)



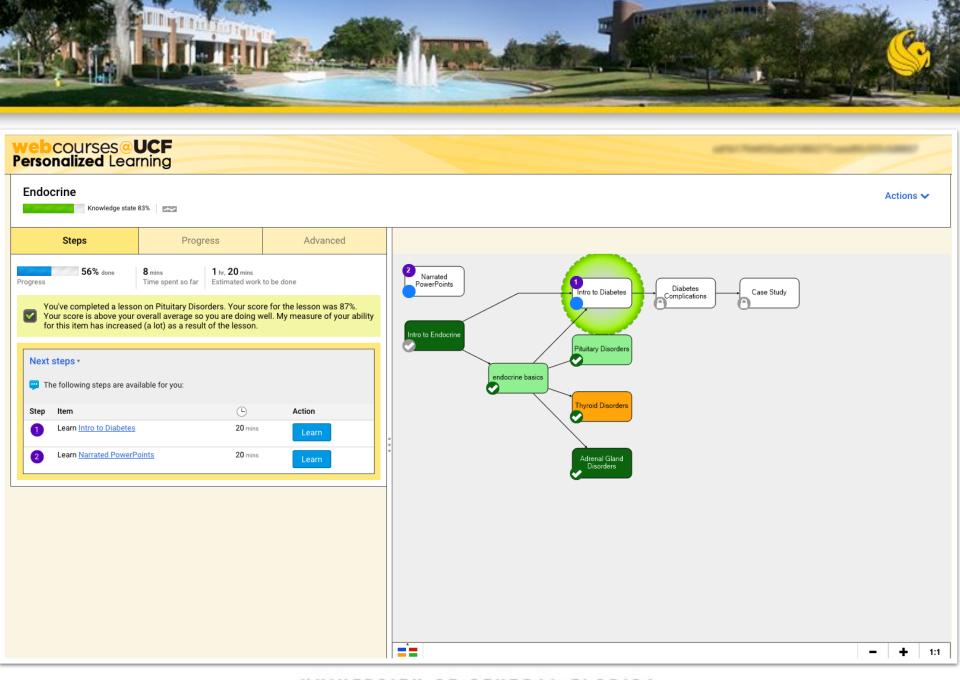
Non Market-Rate Graduate Degrees and Certificates (Promote 2+2+2 online pathways)



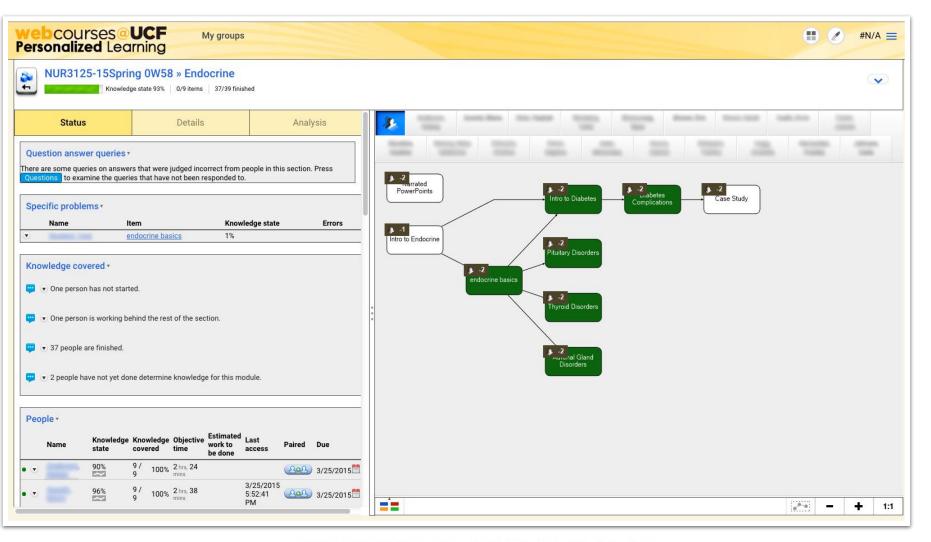
National Market-Rate Graduate Programs
(Pilot program: Master of Social Work)



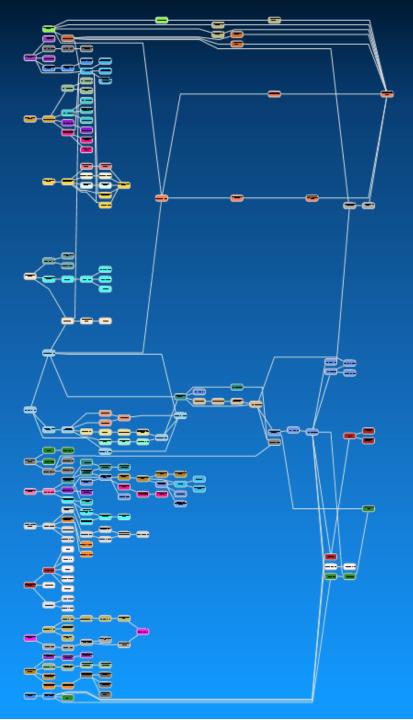
Mastery-based Online Programs (BAS degree)







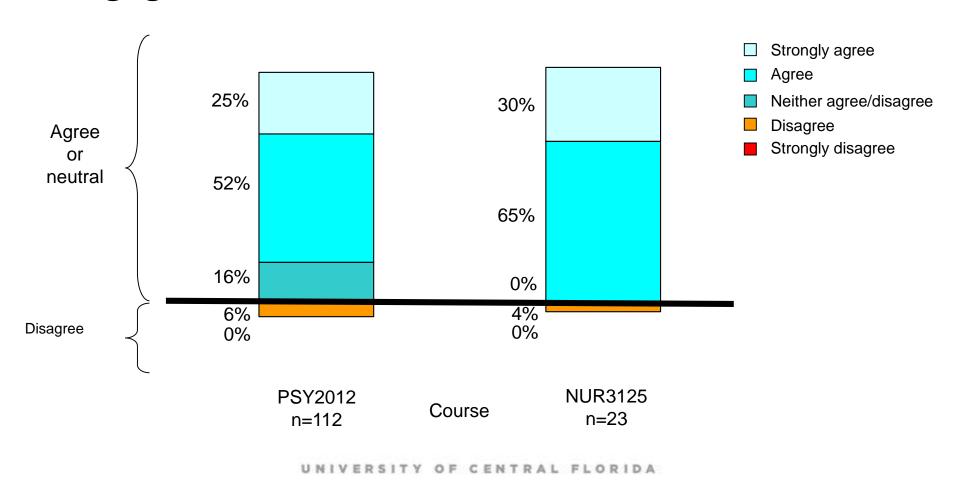






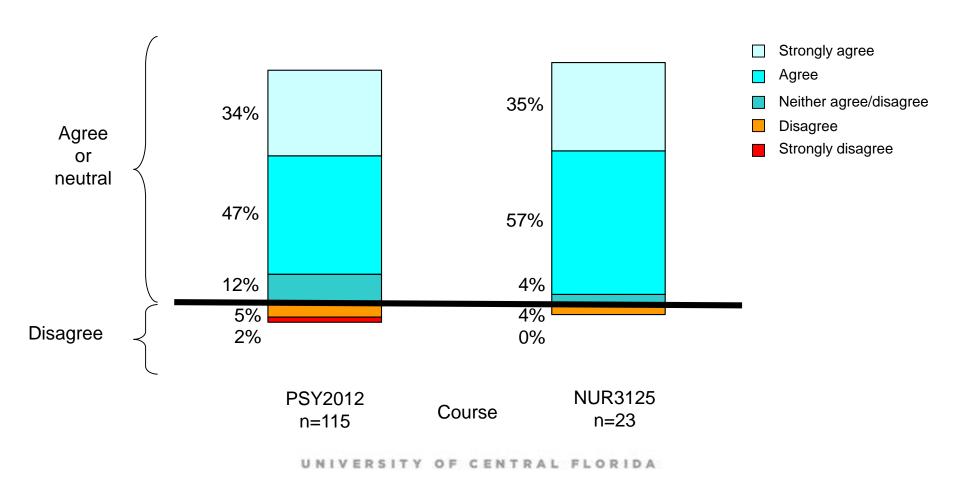


# Students perceive that RealizeIT increased their engagement with the course content



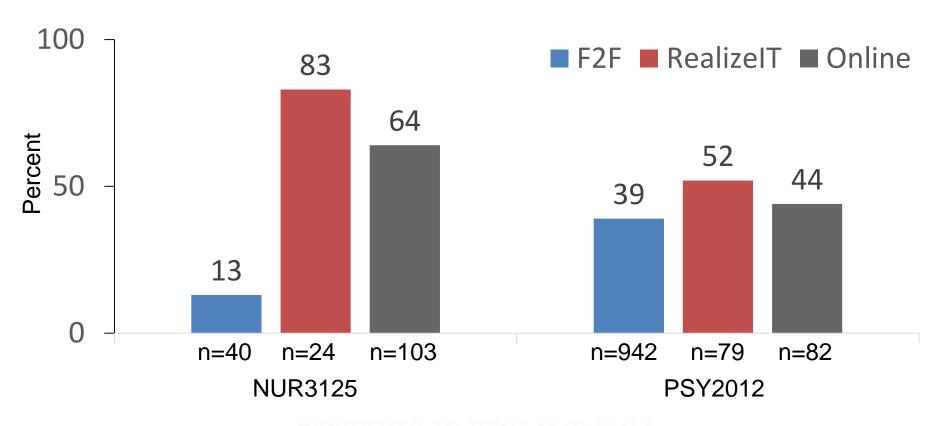


# Students perceive that they learned course material better with RealizeIT





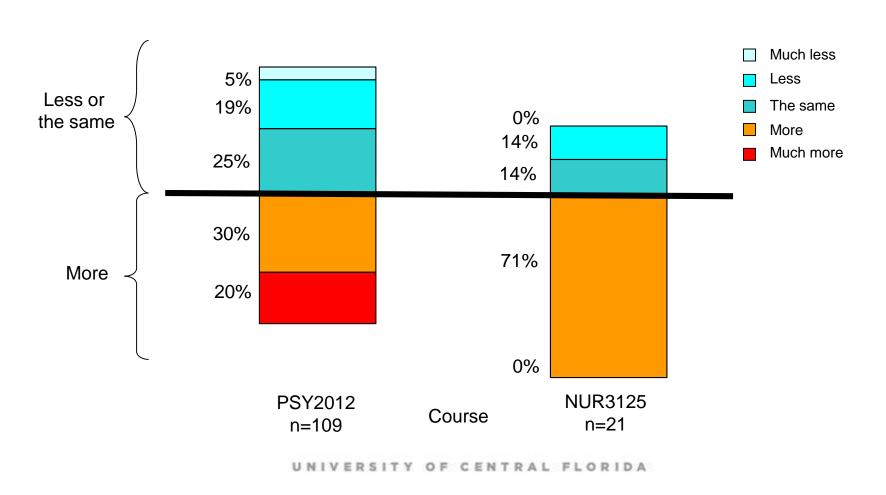
# Students' overall ratings of *excellent* are higher in RealizeIT sections



UNIVERSITY OF CENTRAL FLORIDA

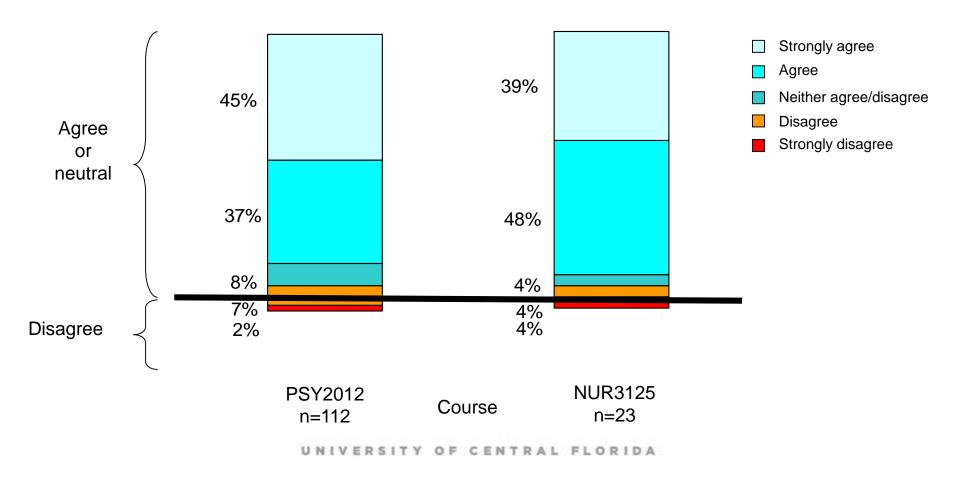


# Students perceive that they spend more time in a RealizeIT course



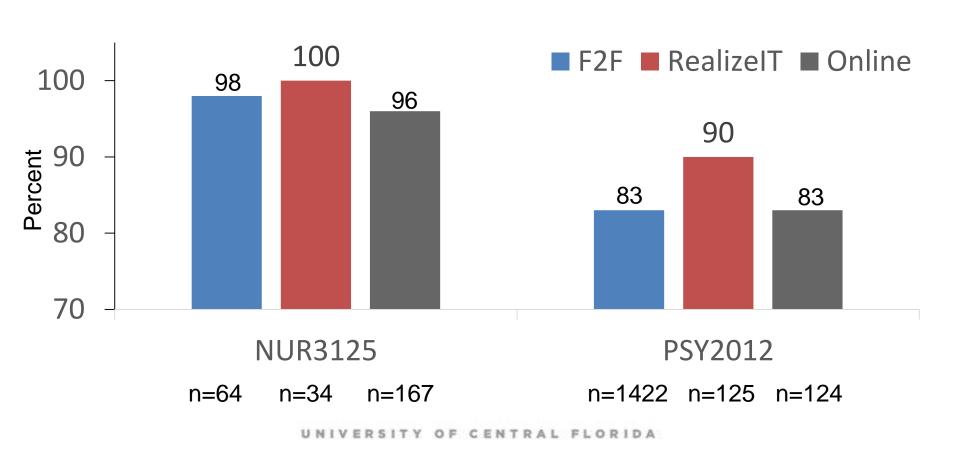


# Students indicate that given a choice, they would take another course using RealizeIT



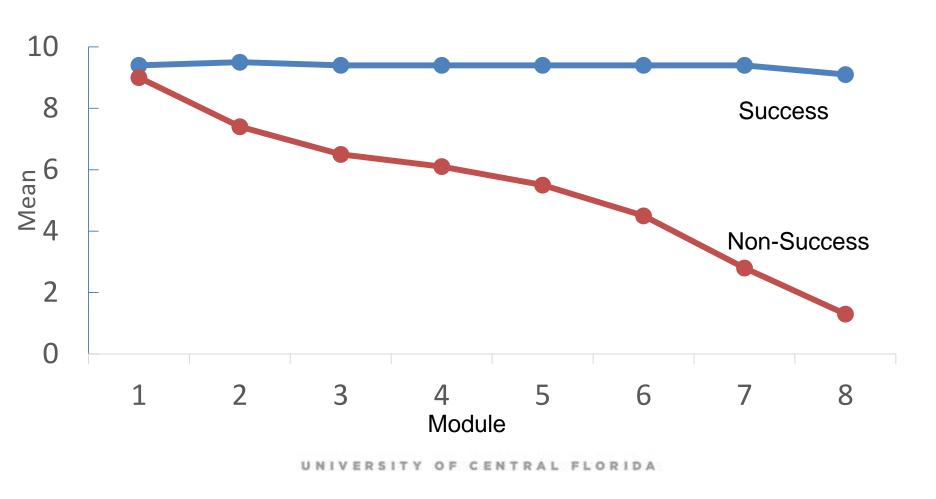


# Students succeed (A, B, C grade) with RealizeIT slightly better than other delivery modalities





# Mean Scores on the Psychology Modules by Course Success





# Center for Distributed Learning

Thomas Cavanagh
Associate VP, Distributed Learning
cavanagh@ucf.edu
@tbcavanagh

online.ucf.edu | ucf.edu/online

UNIVERSITY OF CENTRAL FLORIDA